Definition and prevalence over the years of polypharmacy in Turkey: A systematic review

Cansu GONCUOGLU^{1,3*}, Nesligul OZDEMIR², Emre KARA³, Aygin BAYRAKTAR-EKINCIOGLU³

¹Selçuk University, Faculty of Pharmacy, Department of Clinical Pharmacy, Konya, Turkey

²İnönü University Faculty of Pharmacy, Department of Clinical Pharmacy, Malatya, Turkey

³ Hacettepe University, Faculty of Pharmacy, Department of Clinical Pharmacy, Ankara, Turkey

*Corresponding Author. E-mail: cansugoncuoglu@gmail.com (C.G.); Tel: +90 544 679 9270

Received: 20 July 2022 / Revised: 03 March 2023 / Accepted: 04 March 2023

ABSTRACT: Identification of the trend of polypharmacy over the years is as valuable as determining the common definitions for taking precautions. The aim of this systematic review is to reveal the frequency, commonly used definitions and its change over the years of polypharmacy in Turkey. The reporting of this systematic review follows to the Preferred Reporting Items for Systematic reviews and Meta-Analyses (PRISMA 2020) checklist. The MEDLINE and ULAKBIM TR Dizin databases were searched for relevant studies published until April, 2021. The studies conducted with patients >18 years in Turkey were included. A total of 361 articles were identified and 52 articles met the inclusion criteria. The most common definition of polypharmacy was 'combination of 5 or more drugs', followed by the definitions of 'two or more drugs' to '10 or more drugs''; and its prevalence ranged between 9% and 95% in the studies. It was determined that the most commonly used definition of polypharmacy was 'the use of 5 or more drugs'. The prevalence of polypharmacy in Turkey was appeared in a wide range and found higher than the studies in the literature. The prevalence and trends of polypharmacy over the years should be carefully observed, inappropriate use of medicines should be and necessary precautions should be taken accordingly.

KEYWORDS: Polypharmacy; Inappropriate prescribing; Definition; Prevalence; Systematic review

1. INTRODUCTION

The prevalence of polypharmacy increases with the aging of the population worldwide. The World Health Organisation (WHO) encourages healthcare professionals to take precautionary actions on preventing inappropriate use of medicines and consequently the rate of polypharmacy by provision of updated information gathered from epidemiological reports. Moreover, WHO has initiated a challenge to reduce preventable drug-related problems by 50% within five years by 2022, but the results of this challenge have not been published yet [1]. In order to increase the awareness among healthcare professionals on polypharmacy, it is necessary to observe the change in the rate of polypharmacy and related interventions over the years.

Various definitions have been used for polypharmacy; such as 'the number of drugs taken together in a day', 'the average number of drugs prescribed in a year' and 'the average of the number of drugs prescribed at two-week intervals' [2, 3]. However, these definitions are not widely used in the literature. Concomittant use of five or more drugs has been reported to increase adverse effects and drug-drug interactions, therefore this has been accepted as the most common definition of polypharmacy in many studies [4]. It can be argued that it is more important to emphasize the necessity and appropriateness of polypharmacy rather than the numerical definitions.

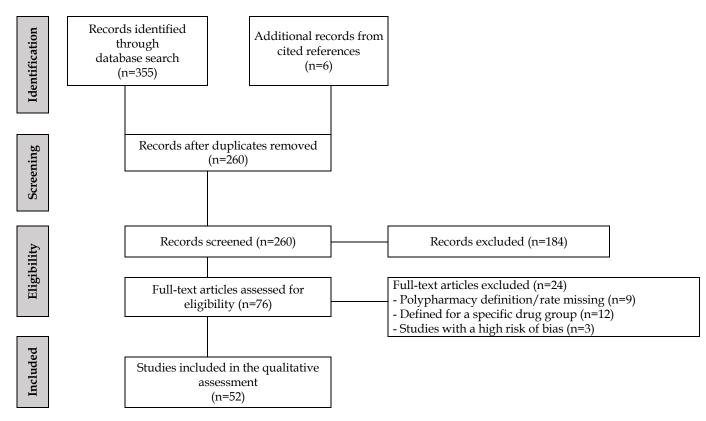
Although polypharmacy can be seen in all age groups, it is more common in older patients due to numbers of comorbidities. Aging has been associated with metabolic changes, decreased drug clearance, increased numbers of drug-drug interactions and prescribing cascades, and potentially inappropriate drug use [5, 6]. It is known that polypharmacy is an independent risk factor for inappropriate drug use and increases the risk of drug interactions, adverse effects, hospitalization, frailty and cognitive deterioration and negatively affects the adherence [7-9]. The studies demonstrated that adverse drug reactions are responsible for 6.5% of hospitalizations where polypharmacy is the leading cause [10, 11].

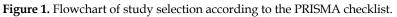
How to cite this article: Goncuoglu C, Ozdemir N, Kara E, Bayraktar-Ekincioglu A. Polypharmacy in Turkey: Its definition and prevalence over the years. J Res Pharm. 2023; 27(4): 1474-1487.

The rate of polypharmacy has been reported between 8-67%, which varies according to the definition used and clinical settings of the study (15-17). In a multicenter study conducted in Turkey with 1430 patients, the rate of using five or more drugs was reported as 17.2% [12]. In another study performed at outpatient settings, the rate of chronic use of ≥ 4 drugs was 55%, and ≥ 10 drugs was 8% in male patients [13]. A study investigated the prevalence of polypharmacy (≥ 5 drugs) during hospitalization and at discharge found as 52% and 67%, respectively [14]. In the United States, prescribing ≥ 5 drugs in adults has increased from 8.2% in 1999-2000 to 15% in 2011-2012 [15]. Despite heterogeneity among studies in terms of definitions, methodologies, population characteristics or settings, polypharmacy is acknowledged as a global healthcare problem. It is shown that polypharmacy increased the healthcare related cost 2-3 fold [16]. Therefore, identification of the trend over the years in Turkey will reveal the burden of polypharmacy on economic and clinical outcomes which will further help to take precautionary interventions. In the view of previous studies, this systematic review aims to determine the prevalence of polypharmacy and to reveal the trend in polypharmacy over the years in Turkey.

2. RESULTS

A total of 361 articles were found through the literature search, of those 55 met the inclusion criteria. After performing the quality assessment, 3 studies were excluded because of high risk of bias (Appendix). Finally, 52 studies included in the qualitative assessment and evaluated in detail. Figure 1 shows the selection process of the articles in the study. Among included studies, 5 were interventional and 47 were observational in design. Five studies were designed as descriptive, 38 were analytic (cross-sectional), 5 was interventional, 1 was a validation study, while 3 were not specified in terms of study design. The publication years of the studies included in this systematic review ranged from 2006 to 2020 (Table 1).





A total of 6125649 patients were included for the final analysis, of those 56.97% were female. The majority (90%) of the studies included geriatric patients. Thirty-eight studies (73.1%) were conducted in outpatient clinics, 5 (9.6%) in nursing homes, 5 (9.6%) in hospital wards, and 4 (7.7%) in pharmacies and home visits (Table). Common comorbidities indicated in the studies were hypertension, diabetes, muscle-joint diseases, cardiovascular diseases, gastrointestinal diseases, cancer, psychiatric disorders, kidney diseases,

fracture, dementia, hyperlipidemia, osteoporosis, thyroid-related diseases, cerebrovascular accident, chronic obstructive lung disease/asthma, and Parkinson's disease.

Table 1. Characteristics of studies included and the rates of polypharmacy indicated (n=52 studies).

Authors	Year of publication	Study design	Study period	Sample size	Population	Age	Gender (Female)	Definition of polypharmacy	The mean number of medications	Prevalance of polypharmacy
				0	utpatient clini	ics				
Discigil G et al. [17]	2006	N/A	N/A	127	≥65 years	77.2 ± 7.9	57	≥4 drug usage	4.5 ± 2.8	60.6%
Kutsal YG et al. [12]	2009	Cross sectional	January 2007 - January 2008	1430	≥65 years	N/A	962	≥5 drug usage	2.5 ± 2.0	17.2%
Bahat G et al. [13]	2013	Cross sectional	N/A	274	≥60 years male	74.4 ± 7.1	N/A	≥4 chronic drug usage ≥5 chronic drug usage	4.5 ± 3.2	55.3% 40.2%
Cakmur H et al. [18]	2014	Cross sectional	October 2012 - December 2012	187	≥65 years	N/A	101	≥5 drug usage	N/A	5.0% (at age of 65-69 years) 1.0% (at age of 70-74 years)
Sonmez Y et al. [19]	2014	Cross sectional	October 2013	687	≥65 years	74.9 ± 7.0	340	≥5 drug usage	3.1 ± 1.9	14.2%
Bahat G et al. [20]	2014	Cross sectional	8 years	515	≥60 years female	73.4 ± 6.9	515	≥4 chronic drug usage ≥5 chronic drug usage	4.8 ± 2.0	63.2% 47.6%
Taskin Sayir C et al. [21]	2014	Descriptive	September 2012 – October 2012	100	≥65 years	73.4 ± 6.8	73	≥4 drug usage	N/A	69.0%
Yuruyen M et al. [22]	2016	Cross sectional	2003 - 2012	1205	≥65 years	75.0 ± 6.9	854	PP: ≥5 drug usage Excessive PP: ≥9 drug usage	4.4 ± 2.8	PP: 45.0% Excessive PP: 8.0%
Kara O et al. [23]	2016	N/A	July 2013 - March 2014	374	≥65 years	74 (69– 79)	234	≥5 drug usage daily	5 (3-8)	63.0%
Kayhan Tetik B et al. [24]	2017	Cross sectional	June 2017	333	Outpatients	52.4	154	≥5 drug usage	N/A	43.8%
Ozturk Z et al. [25]	2017	Cross sectional	January 2013 - December 2013	218	≥65 years	75.1 ± 5.5	122	≥5 drug usage	N/A	38.0%
Ozturk GZ et al. [26]	2017	Interventional	July 2017 - September 2017	300	≥65 years	76.3 ± 8.6	170	PP: ≥5 drug usage Hyper-PP: ≥10 drug usage	5.5 ± 2.8	PP: 62.3% Hyper-PP: 9.7%
Gencer MZ et al. [27]	2017	Cross sectional	February 2015 - May 2015	350	≥65 years	N/A	160	≥4 drug usage	N/A	56.6%
Varli M et al. [28]	2017	Cross sectional	February 2017 - June 2017	388	≥60 years	73.0 ± 7.4	241	≥5 drug usage	N/A	47.7%
Ates Bulut E et al. [29]	2018	Cross sectional	January 2013 - January 2017	2816	≥60 years	76 (60- 105)	1830	≥5 drug usage	N/A	54.5%
Yilmazel G et al. [30]	2018	Descriptive	June 2014	260	≥65 years female	N/A	260	≥5 drug usage	4.4 ± 2.4	53.8%
Ozturk Z et al. [31]	2018	Cross sectional	November 2013 - December 2013	293	≥65 years	72.0 ± 4.2	152	≥5 drug usage	2.9	8.8%
Unutmaz GD et al. [32]	2018	Cross sectional	January 2014 - February 2016	1579	older patients	75.8 ± 8.8	1024	PP: ≥5 drug usage Hyper-PP: ≥ 10 drug use	5.3 ± 3.4	PP: 56.7% Hyper-PP: 12.0%

	Dutadu E		Cross	December		>65	74.1				
$\begin{array}{c c c c c c c c c c c c c c c c c c c $	Dutoglu E et al. [33]	2019		April 2018	858	~		858	≥5 drug usage	N/A	42.1%
$\begin{array}{c c c c c c c c c c c c c c c c c c c $	Kizmaz M, et al. [34]	2019		- August 2019	358	≥65 years		198	≥5 drug usage	3.7 ± 3.0	38.8%
$ \begin{array}{c c c c c c c c c c c c c c c c c c c $	Ertuna E et al. [35]	2019		2017 - July	91	≥65 years		131	≥5 drug usage	8.2 ± 0.2	87.5%
$ \begin{array}{c c c c c c c c c c c c c c c c c c c $	Kara E et al. [36]	2019	Interventional	2015 -July 2016	181		±	37	≥5 drug usage	4.4	29.9%
akasor C 2019 Intervention 2014 - 2015 114 265 years with carcer 74.8 51 25 drug usage N/A 94.7% asci I et al. [39] 2019 Sectional N/A 546 265 years 21.9 74.9 388 $classes ofclasses ofalzheimer 25 different(classes ofalzheimer 4.8 \pm 2.8 50.5% Vzurokciet al. [40] 2019 Crosssectional I year 76 patients withalzheimer 78.9 43 25 drug usage 5.0 \pm 3.7 76.4^{2.8} (CDR 1(CDR 2Chronic P?)prescribed 25drung as 2 unes vdydos TRtal. [41] 2020 Crosssectional 2018^{-1} 6104798 265 years N/A 3476943 37694 43 50 \pm 3.7 76.4^{2.3} (3.925 drug usage 6.4 \pm 2.7 49.1\% vacuulativePP: prescribed 25drunulativePP: prescribed 25drunulativePP: prescribed 25drunulativePP: prescribed 25drunulativePP: 16.4% and20.7% 71.6 3476943 35 drug usage 6.4 \pm 2.7 49.1\% vacuulativePP: 16.4% and20.1% 2020 Crosssectional 910^{-1} 311 260 years 75.4 221 25 drug usage 6.1 \pm 3.4 5-10 dru$	Kurt M et al. [37]	2019	Descriptive	2016 - June 2016	240	≥65 years		140	≥5 drug usage	4.3 ± 2.8	42.0%
$ \begin{array}{c c c c c c c c c c c c c c c c c c c $	Paksoy C et al. [38]	2019	Interventional	2014 - March	114	~		51	≥5 drug usage	N/A	94.7%
$\begin{array}{c c c c c c c c c c c c c c c c c c c $	Tasci I et al. [39]	2019		N/A	546	-		388	classes of	4.8 ± 2.8	50.5%
tydes TR t al. [41]2020Cross sectionalJanuary 2018- 2018- December 2018- 2018-6104798 265 years N/A 347643 $Chronic PP:train sectionaland toquarter ofyear4.4Chronic PP:14.3%chronic PP:industorPP: 16.4% and20.7%train I [42]2020N/AN/A271265 years71(657)347643642.79.1\%train I [42]2020N/AN/A2712018265 years77.64.634214.525 drug usage6.4 \pm 2.79.1\%train I [42]2020Crosssectional201720146672014260 years77.64.634214.525 drug usage6.1 \pm 3.4\%5-10 drug 41.7\%tackuk daglit et al. [43]2020Crosssectional2017-2014704201925714.5722225 drug usage6.6 \pm 3.35.6 \pm 3.39.5\%t al. [44]2020Crosssectional7042019218 years\frac{571}{4.7}\frac{1.7}{1.7}35225 differentdrug usage3.6 \pm 2.630.1\%t al. [47]2015Interventional-1046922019265 yearsN/A43925 drug usage9.6 \pm 3.39.5\%t al. [47]2015Interventional-104-104-104133-104265 years7.64.8704.825 drug usage9.6 \pm 3.39.5\%$	Ozsurekci C et al. [40]	2019		1 year	76	patients with		43	≥5 drug usage	5.0 ± 3.7	65.4% (CDR 1) 74.2% (CDR 2)
$\begin{array}{c c c c c c c c c c c c c c c c c c c $	Aydos TR et al. [41]	2020		2018 - December	6104798		·	3476943	prescribed ≥5 drugs ≥4 times during a year. Cumulative PP: prescribed ≥5 drugs in 1 month or quarter of	6.4	14.3% Cumulative PP: 16.4% and
$\begin{array}{c} \mbox{Lucukagin} \\ \mbox{vetal.} [43] \\ \mbox{vetal.} [43] \\ \mbox{vetal.} [44] \\ \mbox{vetal.} [44] \\ \mbox{2010} \\ \mbox{sectional} \\ \mbox{2017} \\ \mbox{2017} \\ \mbox{2019} \\ \mbox{2010} \\$	Arslan M et al. [42]	2020	N/A	N/A	271	≥65 years	(65-	134	≥5 drug usage	4.6 ± 2.7	49.1%
$\begin{array}{c c c c c c c c c c c c c c c c c c c $	Kucukdagli P et al. [43]	2020		- June	667	≥60 years		421	≥5 drug usage	6.1 ± 3.4	5–10 drug 41.7 %
$\begin{array}{c c c c c c c c c c c c c c c c c c c $	Kocyigit SE et al. [44]	2020		2017 - July	311	≥60 years		222	≥5 drug usage	5.6 ± 3.3	59.5%
I. [46]2021sectionalN/N602200 yearsN/N409daily503 1.2.550.1.8Inpatient clinicsInpatient clinicsInpatient clinicselcuk A et 1. [47]2015Interventional January sectionalApril 2014 -July 2014133 -July 2014 ≥ 65 years + 8.170 + 8.1 ≥ 5 drug usage9 (6-11)91.0%Asci H et 1. [48]2016Cross sectional2013 - 111 June 2013 OctoberHospitalized the ICU70 18.4 ≥ 5 drug usage9 (6-11)91.0%Seeded G et 1. [49]2017Cross sectional2012 - 2012 - 2013218 years patients with cancer60.3 14.8 ≥ 3 drug usageN/AMelinium group: 85.8% Not delirium group: 15.7%Match 1. [50]2019Cross sectional2014 - 2018112 260 years79 (63- 99) ≥ 3 drug usageN/A31.3%Demir I et 1. [51]2020Cross sectional2018 - 2018 - 2019235 265 yearsN/A131 24 drug usageN/A50.2%Outpatient clinics and inpatients clinics	Topaloglu US et al. [45]	2020		2016 - September	704	≥18 years	±	352		5.0 ± 2.9	56.8%
Helcuk A et I. [47]2015Interventional - July 2014April 2014 - July 2014133 133 - Sectional 265 years - July 2014 76.6 ± 8.1 patients in the ICU70 	Eyigor S et al. [46]	2021		N/A	692	≥65 years	N/A	439		3.6 ± 2.6	30.1%
1. [47]2015Interventional July 2014July 2014 January133 Fully 2014205 VO 						Inpatient clinic	s				
Asci H et I. [48]2016Cross sectional2013 - June 2013 October111 patients in the ICU \pm 18.444 ≥ 5 drug usage17.0 \pm 8.2 93.6%93.6%June 2013 OctoberJune 2013 October ≥ 18 years patients with cancer60.3 14.8Delirium group: 85.8%June 2017Cross sectional2012 - March 2013213 patients with cancer \pm 14.887 99 ≥ 3 drug usageN/ADelirium group: 85.8% Not delirium group: 15.7%Bahsi R et I. [50]2019Cross sectional2014 - 2018112 2018 ≥ 60 years (63- 99) ≥ 10 drug usage8 (1-16)31.3%Demir I et I. [51]2020Cross sectional2018 - August 2019235 2018 - 2019 ≥ 25 yearsN/A131 24 drug usageN/A50.2%	Selcuk A et al. [47]	2015	Interventional	- July 2014	133	5	± 8.1	70	≥5 drug usage	9 (6-11)	91.0%
Seenel G et I. [49]2017Cross sectional2012 - March 	Asci H et al. [48]	2016		2013 -	111	patients in	±	44	≥5 drug usage	17.0 ± 8.2	93.6%
Jahsi K et I. [50]2019Cross sectional2014 - 2018112 ≥ 60 years 	Senel G et al. [49]	2017		2012 - March	213	patients with	± 14.8	87	≥3 drug usage	N/A	group: 85.8% Not delirium
Demir I et 2020 Cross 2018 - 235 ≥65 years N/A 131 ≥4 drug usage N/A 50.2% I. [51] 2020 Cross sectional August 2019 Outpatient clinics and inpatients clinics	Bahsi R et al. [50]	2019			112	≥60 years	(63-	58	0	8 (1-16)	31.3%
	Demir I et al. [51]	2020		2018 - August	235	≥65 years	,	131	≥4 drug usage	N/A	50.2%
					utpatient o	clinics and inpa	tients c	linics			

			- Ou	eputient	cinnes and mpa	tiento en	inico			
Alkan A et al. [52]	2017	Cross sectional	January 2013 - December 2015	445	≥65 years with cancer	70 (65- 89)	152	≥5 drug usage	3 (0-14)	30.8%

Abunahlah N et al. [53]	2018	Cross sectional	January 2017	100	Inpatients	62.8 ± 18.3	51	≥5 drug usage	8.1 ± 3.8	64.0%		
Umit EG et al. [54]	2020	Cross sectional	2015 - 2018	80	≥65 years with multiple myeloma	69.5 (IQR: 65- 86)	46	≥4 drug usage ≥5 drug usage	6 (IQR: 3– 10)	≥4 drugs: 81.3% ≥5 drugs: 86.3%		
	Emergency department											
Duman Atilla O et al. [55]Cross sectionalJanuary $2012 -$ April 2012January $2012 -$ $406 \ge 65$ years75.6 ± 7.0 268 ≥ 5 drug usage 14.9%												
Atmaca- Temrel T et al. [56]	2019	Cross sectional	January 2018 - March 2018	144	≥65 years	77.2 ± 7.9	88	≥5 drug usage	5.2 ± 2.6	55.6%		
Kaplan C et al. [57]	2019	Cross sectional	March 2016 - May 2016	835	≥65 years	74.2 ± 6.6	406	PP: ≥5 drug usage Excessive PP: >10 drug usage	6.8 ± 3.2	PP: 35.0% Excessive PP: 2.0%		
Nursing homes												
Sancar M et al. [58]	2011	Descriptive	N/A	146	≥65 years	78.1 ± 8.7	98	≥5 drug usage	5.9 ± 3.6	44.0%		
Silay K et al. [59]	2017	Cross sectional	January 2016 - January 2017	105	≥65 years	82.3 ± 6.2	66	≥4 drug usage	5.9 ± 2.8	81.0%		
Gocer S et al. [60]	2017	Descriptive	2016	99	N/A	76.0 ± 9.5	41	≥4 drug usage	3.8 ± 2.0	59.6%		
Savran M et al. [61]	2018	Cross sectional	August 2017	61	≥65 years	79.2 ± 7.6	24	≥5 drug usage	3.1 ± 3.0	39.3%		
Oguzoncul AF et al. [62]	2018	Cross sectional	April 2010 - June 2010	255	≥60 years	72.7 ± 8.3	90	≥5 drug usage	N/A	26.2%		
					Home visits							
Cakmur H. [63]	2015	Cross sectional	April 2014 - September 2014	168	≥65 years	72.7 ±7.7	90	using a drug for more than 1 indication at the same time	N/A	19.0%		
Onal O et al. [64]	2018	Cross sectional	May 2016 - June 2016	400	≥65 years	74.5 ± 6.8	228	≥5 drug usage	6.0 ± 4.3	36.5%		
					Pharmacy visit	s						
Okuyan B et al. [65]	2016	Validation	December 2014	100	≥65 years	74.9 ± 7.6	53	≥5 drug usage	4.8 ± 2.3	46.0%		
Sayin Z et al. [66]	2020	Interventional	December 2018 - April 2019	158	≥65 years	73.0 ± 6.0	64	≥5 drug usage	6 (4-8)	69.0%		

PP: Polypharmacy, N/A: Not available, CDR: Clinical dementia rating, ICU: Intensive care unit

2.1. Definitions of polypharmacy

Various definitions have been used for polypharmacy in the studies reviewed. The most common definition of polypharmacy was 'combination of 5 or more drugs' used in 43 studies, whereas definition of '4 or more drug use' in 9 studies and 'using a drug for more than one indication at the same time' in 1 study. The definition of '10 or more drug use' for excessive or hyper-polypharmacy was used only in 3 studies. A term of cumulative polypharmacy was defined as 'patients who have prescribed \geq 5 drugs in one month or a quarter of year' in 1 study.

2.2. Prevalence of polypharmacy

In order to assess the prevalence, the studies accepted the definition of 'using 5 or more drugs' were included and found that the prevalence has ranged between 8.8% and 94.7%. On the other hand, the prevalence of hyper-polypharmacy (use of 10 or more drugs) varies between 2% and 31.3%. Therefore, the studies that defined polypharmacy as 'using 5 or more drugs' (n=39) were assessed in order to maintain homogeneity in evaluation of change over the years in this systematic review. As a result, the rate of

polypharmacy (using more than 5 drugs) was varied between 14% and 91% and the change of polypharmacy rate over the years was shown in the Figure 2.

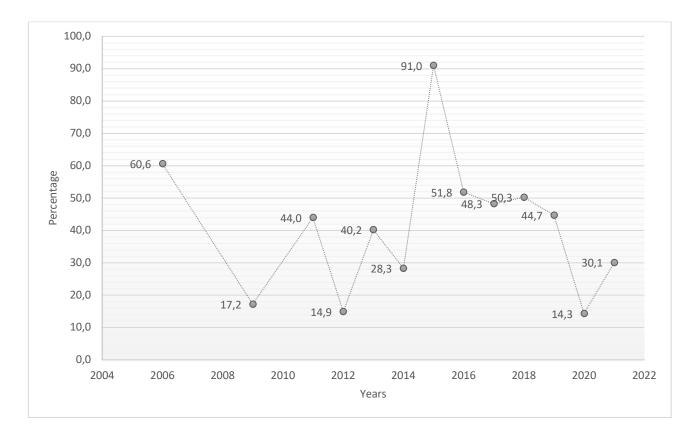


Figure 2. Change in polypharmacy rate in Turkey over the years.

3. DISCUSSION

This systematic review is the first study to evaluate the rate of polypharmacy in Turkey. Although the first published study on polypharmacy in Turkey included data from 2006, a majority of the studies (n=49) were conducted in the last 10 years.

This systematic review has demonstrated that various definitions are used for polypharmacy. Although the most preferred definition of polypharmacy is 'use of 5 or more drugs' [67], there is still a lack of consensus on the definition which makes difficult to compare existing results of the studies and eventually to manage polypharmacy related issues in clinical practice. Therefore, definition for polypharmacy may be accepted as 'use of 5 or more drugs' in future studies in order to capture the trend in multiple drug usage. But, this definition may be modified according to the patient population.

It is shown in the present study that the prevalence of polypharmacy in Turkey has ranged between 8.8% and 94.7% in general, but in studies where polypharmacy is considered as '5 or more drug use', this rate varies between 14% and 91%. In a study conducted among adult patients in the United States, the rate of polypharmacy has increased from 8% to 15% between the years of 1999 and 2012 [15]. In Scotland, it was determined that the rate of polypharmacy doubled between the years of 1995 and 2010 [68]. According to the studies conducted in different regions of the world, 11% of the population in Sweden [69] and 6% of the rural population in China are used five or more drugs per day [70]. Another study conducted in Scotland, which evaluated the number of drug use in community during 3 months in 1995, has shown that the prevalence of drug use in adults using 5-9, 10-14, and 15 or more drugs are 9.7%, 1.5%, and 0.2%, respectively; and these rates increased to 16.3%, 4.7% and 1.1% in 2010 [68].

Unnecessary drug use, especially in older patients, is an important factor leading to polypharmacy. In a study conducted in Canada, unnecessary drug use is determined as the second common reason following inadequate adherence amongst drug related problems [71]. Along with unawareness among healthcare professionals on prescribing practices of others, increased rate of polypharmacy in geriatric patients becomes threatening issue during chronic disease management due to emergence of polypharmacy-related problems

and adverse effects. Therefore, clinicians should be aware of increase in the trend of polypharmacy over the years, and be vigilant on unnecessary drug use.

The rate of polypharmacy is affected by patient-related and health system-related factors. The factors, such as advanced age, high number of comorbidities, involvement of more than one physician in disease management, use of over-the-counter drugs, having mental disorders, and living in nursing home are considered 'patient-related' and lack of prescription review and inadequate duration for patient assessment are considered 'health system-related' factors that increase the rate of polypharmacy [72]. Therefore, reasons and stimulating factors for polypharmacy should be investigated in depth at patient-level and system-level, which could help to identify pattern for inappropriate drug use.

Only five studies included adult patients in the present systematic review, and polypharmacy rates has been reported between 30% and 85%, in which the highest prevalance is refers to a study conducted in patients with cancer. The risk of polypharmacy increases with the numbers of chronic diseases. Given the fact that numbers of people experiencing chronic diseases, such as hypertension, diabetes, and heart disease has been increased in Turkey, this finding becomes a significant health issue due to its burden on health system [73].

In the study of Garfinkel which explored the effect of poly-deprescribing to treat polypharmacy, a significant improvement was observed in overall satisfaction, functional, mental and cognitive status, sleep quality, appetite, sphincter control in the 'deprescribing' group. The number of major complications was significantly reduced in the 'deprescribing' group, while no difference was found in the rates of hospitalization and death. An improvement in health status occurred within 3 months in 83% of patients in 'deprescribing' group and continued for ≥ 2 years in 68% [74]. Deprescribing is one of the intervention to reduce drug-related problems occurred by polypharmacy, therefore should be considered by healthcare professionals in terms of economic and clinical benefits.

It is known that polypharmacy has been associated with undesired clinical outcomes such as adverse drug reactions, drug-drug interactions, functional decline, increased risk of falls and impaired cognitive function in the older patients, medication non-adherence, deterioration of nutritional status, and increased healthcare costs [75]. The prescribing cascade, defined as the addition of new drugs by considering an adverse drug event as a new disease or symptom, can be both a cause and a consequence of polypharmacy [76].

Considering the increase both in the number of older population and in the prevalance of age-related chronic diseases in Turkey, it is inevitable for a developing country to perform necessary actions to prevent polypharmacy or unnecessary drug use, which has a significant burden on the health system. From a clinical perspective, determination of risk factors for polypharmacy can contribute to establishment of health policies to prevent polypharmacy-related problems.

A substantial proportion of studies in this systematic review have not evaluated polypharmacy as a primary outcome, therefore, not provided a comprehensive assessment on polypharmacy. Only the definition and rates of polypharmacy were specified, but information about drugs used was not provided. Furthermore, no data on polypharmacy outcomes were presented or evaluated. Majority of studies were conducted in the geriatric population, which makes difficult to generalize the findings and interpret the outcomes for general population in Turkey. From this perspective, it is clear that more detailed and comprehensive studies on polypharmacy are required.

4. CONCLUSION

In this systematic review, it is demonstrated that the rate of polypharmacy in Turkey is higher than other studies in the literature. In order to have comparable studies, comprehensive and robust definition for polypharmacy is needed. Given the fact that the definition of 'use of 5 or more drugs' is the most commonly used one among the studies included in this systematic review, we do suggest for future studies to evaluate not only the number of drugs used and also the severity of polypharmacy in clinical practice. Evaluation of the impact and consequences of polypharmacy may also make an important contribution to the literature. There is a need for comprehensive studies that demonstrate the risk factors associated with polypharmacy and economic and clinical burden of polypharmacy in different age groups.

5. MATERIALS AND METHODS

5.1. Data source and search strategy

The Preferred Reporting Items for Systematic reviews and Meta-Analyses (PRISMA 2020) standards were used to generate this systematic review [77]. The search was constructed to address the questions of "What is the prevalence of polypharmacy in Turkey", and "How has it changed over the years?". The MEDLINE and

ULAKBIM TR Dizin databases were searched for relevant studies published until April, 2021. The search was undertaken by using keywords of polypharmacy, polymedication, polytherapy, polyprescription, multi prescriptions, multiple drug treatment and Turkey. The detailed search strategy in PubMed is (((((Turkey AND polypharmacy) OR (Turkey AND polymedication)) OR (Turkey AND polytherapy)) OR (("Turkey"[MeSH Terms] OR "Turkey"[All Fields] OR "Turkeys"[MeSH Terms] OR "Turkeys"[All Fields]) OR (Turkey AND multi prescriptions)) OR (Turkey AND multiple drug treatment). The protocol for this systematic review was registered on International prospective register of systematic reviews (PROSPERO) (CRD42021241528) [78].

5.2. Inclusion and exclusion criteria

The search strategy was limited by the study design (research articles only) and the publication language (articles in English), any additional articles meet the eligibility criteria were retrieved through cited references from the included articles. Research articles were selected by using filters as clinical studies, observational studies, validation studies, randomized controlled studies and research.

A total of 260 articles were reviewed and 184 were eliminated because they were not relevant with the subject. When evaluating the relevance of the studies to the subject of the systematic review, it was taken into account that the issue of the study is related to polypharmacy, the polypharmacy rate is provided, carried out in Turkey, and that it does not represent a single drug group. Out of the remaining 76 articles, 9 were excluded because there was a the lack of definition and rate of polypharmacy, 12 were excluded due to inclusion of only a specific group of drug, and 3 articles were excluded due to high risk of bias. No exclusion criteria were considered for the study settings (hospital, nursing home, community) or time period.

The studies conducted in Turkey or studies included data related with Turkey were included. Analytic, descriptive and methodology studies that provide data on the prevalence of polypharmacy and definition on polypharmacy were included according to the search strategy. Studies conducted with patients aged <18 years and is not published as a research article (reviews, case reports, editorials, letters to the editor, short reports, comments and congress abstract) were excluded. No limitation was considered for the date of acceptance or publication. As for publication status, published articles or articles in press were considered eligible.

5.3. Study selection and data extraction

Three researchers reviewed the abstracts and full-text of the articles independently, and articles were retained if they met inclusion criteria. The agreement on inclusion or exclusion assignment was unanimous. The articles that all of the three researchers considered appropriate were included directly. On the articles which have opposing views of the researchers, a collaborative discussion was made for the final decision. A flow chart was created for eligible articles (Figure 1). The eligible articles were examined in depth by three researchers for this systematic review. The tool used for evaluating the risk of bias classification is given in the appendix.

5.4. Quality assessment

Three independent researchers assessed the risk of bias for each article by using The Joanna Briggs Institute Critical Appraisal Checklist for Studies Reporting Prevalence Data [79]. The purpose of this checklist is to assess the methodological quality of a study and also to determine the possibility of bias in design, conduct and analysis of study.

Acknowledgements: None.

Author contributions: Concept – E.K., C.G.; Design – E.K., C.G.; Supervision – A.B.E.; Resources – E.K., C.G., N.O.; Materials – E.K., C.G., N.O.; Data Collection and/or Processing – E.K., C.G., N.O.; Analysis and/or Interpretation – C.G.; Literature Search – E.K., C.G., N.O.; Writing – E.K., C.G., N.O.; Critical Reviews – A.B.E. **Conflict of interest statement:** The authors declared no conflict of interest.

REFERENCES

- [1] World Health Organization. Medication Safety in Polypharmacy. Geneva: 2019 Contract No.: Licence: CC BY-NC-SA 3.0 IGO.
- [2] Pesante-Pinto JL. Clinical pharmacology and the risks of polypharmacy in the geriatric patient. Phys Med Rehabil Clin N Am. 2017;28(4):739-746. <u>https://doi.org/10.1016/j.pmr.2017.06.007.</u>
- [3] Fincke BG, Snyder K, Cantillon C, Gaehde S, Standring P, Fiore L, Brophy M, Gagnon DR. Three complementary definitions of polypharmacy: methods, application and comparison of findings in a large prescription database. Pharmacoepidemiol Drug Saf. 2005;14(2):121-128. <u>https://doi.org/10.1002/pds.966</u>.

- [4] Grimmsmann T, Himmel W. Polypharmacy in primary care practices: an analysis using a large health insurance database. Pharmacoepidemiol Drug Saf. 2009;18(12):1206-1213. <u>https://doi.org/10.1002/pds.1841</u>.
- [5] Stewart RB, Cooper JW. Polypharmacy in the aged. Practical solutions. Drugs Aging. 1994;4(6):449-461. https://doi.org/10.2165/00002512-199404060-00002.
- [6] Weng MC, Tsai CF, Sheu KL, Lee YT, Lee HC, Tzeng SL, Ueng KC, Chen CC, Chen SC. The impact of number of drugs prescribed on the risk of potentially inappropriate medication among outpatient older adults with chronic diseases. QJM. 2013;106(11):1009-1015. <u>https://doi.org/10.1093/qjmed/hct141</u>.
- [7] Col N, Fanale JE, Kronholm P. The role of medication noncompliance and adverse drug reactions in hospitalizations of the elderly. Arch Intern Med. 1990;150(4):841-845.
- [8] Juurlink DN, Mamdani M, Kopp A, Laupacis A, Redelmeier DA. Drug-drug interactions among elderly patients hospitalized for drug toxicity. JAMA. 2003;289(13):1652-1658. <u>https://doi.org/10.1001/jama.289.13.1652</u>.
- [9] Suggett E, Marriott J. Risk factors associated with the requirement for pharmaceutical intervention in the hospital setting: A systematic review of the literature. Drugs Real World Outcomes. 2016;3(3):241-263. https://doi.org/10.1007/s40801-016-0083-4.
- [10] Pirmohamed M, James S, Meakin S, Green C, Scott AK, Walley TJ, Farrar K, Park BK, Breckenridge AM. Adverse drug reactions as cause of admission to hospital: prospective analysis of 18 820 patients. BMJ. 2004;329(7456):15-19. https://doi.org/10.1136/bmj.329.7456.15.
- [11] Davies EC, Green CF, Taylor S, Williamson PR, Mottram DR, Pirmohamed M. Adverse drug reactions in hospital in-patients: a prospective analysis of 3695 patient-episodes. PLoS One. 2009;4(2):e4439. https://doi.org/10.1371/journal.pone.0004439.
- [12] Gokce Kutsal Y, Barak A, Atalay A, Baydar T, Kucukoglu S, Tuncer T, Hizmetli S, Dursun N, Eyigor S, Saridogan M, Bodur H, Canturk F, Turhanoglu A, Arslan S, Basaran A. Polypharmacy in the elderly: a multicenter study. J Am Med Dir Assoc. 2009;10(7):486-490. <u>https://doi.org/10.1016/j.jamda.2009.03.018</u>.
- [13] Bahat G, Tufan F, Bahat Z, Aydin Y, Tufan A, Akpinar TS, Erten N, Karan MA. Assessments of functional status, comorbidities, polypharmacy, nutritional status and sarcopenia in Turkish community-dwelling male elderly. Aging Male. 2013;16(2):67-72. <u>https://doi.org/10.3109/13685538.2013.771329</u>.
- [14] Nobili A, Licata G, Salerno F, Pasina L, Tettamanti M, Franchi C, De Vittorio L, Marengoni A, Corrao S, Iorio A, Marcucci M, Manucci PM. Polypharmacy, length of hospital stay, and in-hospital mortality among elderly patients in internal medicine wards. The REPOSI study. Eur J Clin Pharmacol. 2011;67(5):507-519. https://doi.org/10.1007/s00228-010-0977-0.
- [15] Kantor ED, Rehm CD, Haas JS, Chan AT, Giovannucci EL. Trends in prescription drug use among adults in the United States From 1999-2012. JAMA. 2015;314(17):1818-1831. <u>https://doi.org/10.1001/jama.2015.13766</u>.
- [16] Kwak MJ, Chang M, Chiadika S, Aguilar D, Avritscher E, Deshmukh A, Goyal P, Kim DH, Aparasu R, Holmes HM. Healthcare expenditure associated with polypharmacy in older adults with cardiovascular diseases. Am J Cardiol. 2022;169:156-158. <u>https://doi.org/10.1016/j.amjcard.2022.01.012</u>.
- [17] Dişçigil G, Tekinç N, Anadol Z, Bozkaya AO. Polypharmacy in nursing home and community-dwelling elderly. Turk J Geriatr. 2006;9(3):117-121.
- [18] Çakmur H. Factors affecting polypharmacy in elderly in two different (Kars-Izmir) cities of turkey. Türkiye Klinikleri J Med Sci. 2014;34(1):71. <u>https://doi.org/10.5336/medsci.2013-36059</u>.
- [19] Sönmez Y, Aşçı H, Olgun İzmirli G, Gündoğar D, Cankara FN, Yeşilot Ş. Evaluation of potentially inappropriate drug use and medical non-adherence in a community-dwelling elderly population: a cross-sectional study. Turk J Geriatr. 2014;17(2): 125-133.
- [20] Bahat G, Tufan F, Bahat Z, Tufan A, Aydin Y, Akpinar TS, Nadir S, Erten N, Karan MA. Comorbidities, polypharmacy, functionality and nutritional status in Turkish community-dwelling female elderly. Aging Clin Exp Res. 2014;26(3):255-259. <u>https://doi.org/10.1007/s40520-014-0229-8</u>.
- [21] Taşkın Şayir Ç, Aslan Karaoğlu S, Evcik Toprak D. Evaluation of polypharmacy and complementary therapy use in patients? 65 years, attending to family medicine outpatient clinic of Şişli Etfal Training And Research Hospital. Türk Aile Hek Derg. 2014;18(1): 35-41. https://doi.org/10.2399/tahd.14.35220.
- [22] Yuruyen M, Yavuzer H, Demirdag F, Kara Z, Cengiz M, Yavuzer S, Doventas a, Erdincler DS, Beger T. Is depression a predictive factor for polypharmacy in elderly? Klinik Psikofarmakol Bulteni. 2016;26(4):374-381. https://doi.org/10.5455/bcp.20160224101558.
- [23] Kara Ö, Arık Ğ, Kızılarslanoglu MC, Kılıc MK, Varan HD, Sümer F, Esme M, Altıner S, Kuyumcu ME, Yesil Y, Balam Yavuz B, Cankurtaran M, Halil M. Potentially inappropriate prescribing according to the STOPP/START criteria for older adults. Aging Clin Exp Res. 2016;28(4):761-768. <u>https://doi.org/10.1007/s40520-015-0475-4</u>.
- [24] Kayhan Tetik B, Gedik Tekinemre I, Gül HG, Mete B, Hassanlı S, Alhuraibi W. Evaluation of multiple drug using status by sociodemographic characteristics of individuals with chronic disease. TJFMPC. 2018;12(1):13-18. https://doi.org/10.21763/tjfmpc.399950.
- [25] Öztürk Z, Uğraş KG. Drug use and polypharmacy in elderly patients. Tepecik Eğit Hast Derg. 2017;27(2):103-108. https://doi.org/10.5222/terh.2017.103.
- [26] Öztürk GZ, Ardic C, Toprak D. Frequency of polypharmacy and use of potentially inappropriate medications in the elderly. Turk J Geriatr. 2017;20(4): 296-305.
- [27] Gencer MZ, Arica S. Use of polypharmacy and herbal medication on quality of life in elderly patients at Okmeydani hospital's polyclinics in Istanbul, Turkey. J Pak Med Assoc. 2017;67(6):895-900.

- [28] Varlı M BR, Doğan Ş, Uysal H, Subaşı Ş, Toper M, Peksarı S, Keskin S, Mut Sürmeli D, Turgut T, Öztorun HS, Aras S. Ayaktan Geriatrik hastalarda reçetesiz ürün kullanımı. Ankara Med J. 2017;4:226-234. https://doi.org/10.17098/amj.364163
- [29] Ates Bulut E, Soysal P, Isik AT. Frequency and coincidence of geriatric syndromes according to age groups: singlecenter experience in Turkey between 2013 and 2017. Clin Interv Aging. 2018;13:1899-1905. https://doi.org/10.2147/cia.S180281.
- [30] Yılmazel G, Büyükkayacı Duman N. Polypharmacy and comorbidities among elderly women. STED. 2018;27(2):80-85.
- [31] Öztürk Z. A cross sectional look at medication use in geriatric patients. Kocaeli Med J. 2018;7(3):104-110. https://doi.org/10.5505/ktd.2018.94834.
- [32] Unutmaz GD, Soysal P, Tuven B, Isik AT. Costs of medication in older patients: before and after comprehensive geriatric assessment. Clin Interv Aging. 2018;13:607. <u>https://doi.org/10.2147/CIA.S159966</u>.
- [33] Dutoglu E, Soysal P, Smith L, Arik F, Kalan U, Kazancioglu RT, Isik AT. Nocturia and its clinical implications in older women. Arch Gerontol Geriatr. 2019;85:103917. https://doi.org/10.1016/j.archger.2019.103917.
- [34] Kızmaz M, Kurt B, Kargin N, Döner E. Investigation of polypharmacy prevalence and affecting factors in patients over 65 years presenting to family medicine polyclinic of rural district hospital. Ankara Med J. 2020;20:123-134. https://doi.org/10.5505/amj.2020.46548.
- [35] Ertuna E, Arun MZ, Ay S, Koçak FÖK, Gökdemir B, İspirli G. Evaluation of pharmacist interventions and commonly used medications in the geriatric ward of a teaching hospital in Turkey: A retrospective study. Clin Interv Aging. 2019;14:587. <u>https://doi.org/10.2147/CIA.S201039</u>.
- [36] Kara E, Inkaya AÇ, Haklı DA, Demirkan SK, Ünal S. Polypharmacy and drug-related problems among people living with HIV/AIDS: a single-center experience. Turk J Med Sci. 2019;49(1):222-229. https://doi.org/10.3906/sag-1807-295.
- [37] Kurt M, Akdeniz M, Kavukcu E. Assessment of comorbidity and use of prescription and nonprescription drugs in patients above 65 years attending family medicine outpatient clinics. Gerontol Geriatr Med. 2019;5:2333721419874274. https://doi.org/10.1177/2333721419874274.
- [38] Paksoy C, Özkan Ö, Ustaalioğlu BB, Sancar M, Demirtunç R, Izzettin FV, Okuyan B. Evaluation of potentially inappropriate medication utilization in elderly patients with cancer at outpatient oncology unit. J Oncol Pharm Pract. 2019;25(6):1321-1327. <u>https://doi.org/10.1177/1078155218788698</u>.
- [39] Tasci I, Safer U, Naharci MI. Multiple Antihyperglycemic drug use is associated with undernutrition among older adults with type 2 diabetes mellitus: a cross-sectional study. Diabetes Ther. 2019;10(3):1005-1018. https://doi.org/10.1007/s13300-019-0602-x.
- [40] Özsürekci C, Arslan SS, Demir N, Çalışkan H, Şengül Ayçiçek G, Kılınç HE, Yaşaroğlu ÖF, Kızılarslanoğlu C, Doğrul RT, Balcı C, Sümer F, Karaduman A, Balam Yavuz B, Cankurtaran M, Halil MG. Timing of dysphagia screening in Alzheimer's dementia. JPEN J Parenter Enteral Nutr. 2020;44(3):516-524. <u>https://doi.org/10.1002/jpen.1664</u>.
- [41] Aydos TR, Emre Aydıngöz S, Lux KM, Efe OE, İşli F, Aksoy M, Kadı E. Polypharmacy prevalence among geriatric patients in primary healthcare settings across Turkey: a cross-sectional analysis through the nationwide prescription information system. Turk J Geriatr. 2020;23(2):169-179. <u>https://doi.org/10.31086/tjgeri.2020.151</u>.
- [42] Arslan M, Keskin Arslan E, Koç EM, Sözmen MK, Kaplan YC. Relationship between frailty and medicine use and polypharmacy in people over sixty-five years of age. Med Bull Haseki. 2020;58(1):33-41. https://doi.org/10.4274/haseki.galenos.2019.5409.
- [43] Kucukdagli P, Bahat G, Bay I, Kilic C, Oren MM, Turkmen BO, Karan MA. The relationship between common geriatric syndromes and potentially inappropriate medication use among older adults. Aging Clin Exp Res. 2020;32(4):681-687. <u>https://doi.org/10.1007/s40520-019-01239-x</u>.
- [44] Koçyiğit SE, Günay FS, Dost S, Aydın AE. The factors affecting slow gait speed in older adults. DEUHFED. 2020;13(2):108-114.
- [45] Topaloğlu US, Özaslan E. Comorbidity and polypharmacy in patients with breast cancer. Breast Cancer. 2020;27(3):477-482. <u>https://doi.org/10.1007/s12282-019-01040-8</u>.
- [46] Eyigor S, Kutsal YG, Toraman F, Durmus B, Gokkaya KO, Aydeniz A, Paker N, Borman P. Polypharmacy, physical and nutritional status, and depression in the elderly: do polypharmacy deserve some credits in these problems? Exp Aging Res. 2021;47(1):79-91. <u>https://doi.org/10.1080/0361073X.2020.1846949</u>.
- [47] Selcuk A, Sancar M, Okuyan B, Demirtunc R, Izzettin FV. The potential role of clinical pharmacists in elderly patients during hospital admission. Pharmazie. 2015;70(8):559-562.
- [48] Aşçı H, Sönmez YS, Saygin M, Cankara FN, Yeşilot Ş, Yıldırım MK. Investigation of the presence of potential drugdrug interactions in the adult intensive care unit: a retrospective study. Med J SDU. 2016;23(3):87-96.
- [49] Şenel G, Uysal N, Oguz G, Kaya M, Kadioullari N, Koçak N, Karaca S. Delirium frequency and risk factors among patients with cancer in palliative care unit. Am J Hosp Palliat Care. 2017;34(3):282-286. https://doi.org/10.1177/1049909115624703.
- [50] Bahşi R, Öztorun HS, Turgut T, Sürmeli DM, Coşarderelioğlu Ç, Atmış V, Aras S, Varli M. The relationship between polypharmacy and muscle strenght and function in hospitalized elderly patients. Ankara Med J. 2019;19(3):460-467. https://doi.org/10.17098/amj.624716.
- [51] Demir I, Belice T. Polypharmacy: As a predictive indicator of mortality and length of stay for geriatric patients charged in ICU. Eurasian J Med. 2020;4(3):315-319. <u>https://doi.org/10.14744/ejmi.2020.51084</u>.

- [52] Alkan A, Yaşar A, Karcı E, Köksoy EB, Ürün M, Şenler FÇ, Ürün Y, Tuncay G, Ergün H, Akbulut H. Severe drug interactions and potentially inappropriate medication usage in elderly cancer patients. Support Care Cancer. 2017;25(1):229-236. <u>https://doi.org/10.1007/s00520-016-3409-6</u>.
- [53] Abunahlah N, Elawaisi A, Velibeyoglu FM, Sancar M. Drug related problems identified by clinical pharmacist at the Internal Medicine Ward in Turkey. Int J Clin Pharm. 2018;40(2):360-367. <u>https://doi.org/10.1007/s11096-017-0585-5</u>.
- [54] Umit EG, Baysal M, Bas V, Asker I, Kırkızlar O, Demir AM. Polypharmacy and potentially inappropriate medication use in older patients with multiple myeloma, related to fall risk and autonomous neuropathy. J Oncol Pharm Pract. 2020;26(1):43-50. https://doi.org/10.1177/1078155219835303.
- [55] Atilla ÖD, Çalışkan Tür F, Aksay E, Doğan T, Eyler Y, Akın Ş. Geriatrik künt travma hastalarının klinik özellikleri. Turk J Emerg Med. 2012;12(3):123-128. <u>https://doi.org/10.5505/1304.7361.2012.04127</u>.
- [56] Temrel T, Şahin S. Polypharmacy and potentially inappropriate medication use in geriatric patients presenting to the emergency department. Turk J Geriatr. 2019;22(1): 25-31. <u>https://doi.org/10.31086/tjgeri.2019150569</u>.
- [57] Kaplan C, Bilge U, Acar N, Ünlüoğlu İ. Determination of polypharmacy and inappropriate drug use in patients aged over 65 years who presented to the emergency department. Turk J Geriatr. 2019;22(3): 287-294. https://doi.org/10.31086/tjgeri.2019.104.
- [58] Sancar M, Mutlu BY, Okuyan B, Izzettin FV. Determination of geriatric patients' drug profile and identify their pharmaceutical care requirements by determining potential risk factors. Eur Geriatr Med. 2011;2(5):280-283.
- [59] Silay K, Yalcin A, Akinci S, Gursoy FG, Sener Dede D. Charlson comorbidity Index, inappropriate medication use and cognitive impairment. Wien Klin Wochenschr. 2017;129(21):799-804. <u>https://doi.org/10.1007/s00508-017-1253-4</u>.
- [60] Gocer S, Gunay O, Polat T, Ulutabanca RO, Sonkaya ZI. Polypharmacy and associated factors in people living in a nursing home in Kayseri Turkey. Int Med J. 2017;6(4):646-652.
- [61] Savran M, Aşçı H. Evaluation of drug profiles in elderly living in nursing homes: Drug-drug interaction analysis. Med J SDU. 2018;25(4):361-369. <u>https://doi.org/10.17343/sdutfd.403187</u>.
- [62] Oguzoncul AF, Ercan E, Celebi E. Identification of the drug-use behaviors of the elderly living in nursing homes. Clin Interv Aging. 2018;13:1225. <u>https://doi.org/10.2147/CIA.S123909</u>.
- [63] Çakmur H. Frailty among elderly adults in a rural area of Turkey. Med Sci Monit. 2015;21:1232-1242. https://doi.org/10.12659/msm.893400.
- [64] Önal Ö, Durukan E. Frequency of polypharmacy and risk factors in the elderly in Burdur. Turk J Geriatr. 2018;21(4): 550-556. <u>https://doi.org/10.31086/tjgeri.2018.61</u>.
- [65] Okuyan B, Babi B, Sancar M, Ay P, Yücel E, Yücel A, İzettin FV. Validation of the Turkish version of medication regimen complexity index among elderly patients. J Eval Clin Pract. 2016;22(5):732-736. https://doi.org/10.1111/jep.12526.
- [66] Sayın Z, Sancar M, Özen Y, Okuyan B. Polypharmacy, potentially inappropriate prescribing and medication complexity in Turkish older patients in the community pharmacy setting. Acta Clin Belg. 2020;77(2):1-7. https://doi.org/10.1080/17843286.2020.1829251.
- [67] Masnoon N, Shakib S, Kalisch-Ellett L, Caughey GE. What is polypharmacy? A systematic review of definitions. BMC Geriatr. 2017;17(1):230. https://doi.org/10.1186/s12877-017-0621-2.
- [68] Guthrie B, Makubate B, Hernandez-Santiago V, Dreischulte T. The rising tide of polypharmacy and drug-drug interactions: population database analysis 1995-2010. BMC Med. 2015;13:74. <u>https://doi.org/10.1186/s12916-015-0322-7</u>.
- [69] Hovstadius B, Hovstadius K, Astrand B, Petersson G. Increasing polypharmacy an individual-based study of the Swedish population 2005-2008. BMC Clin Pharmacol. 2010;10:16. <u>https://doi.org/10.1186/1472-6904-10-16</u>.
- [70] Dong L, Yan H, Wang D. Polypharmacy and its correlates in village health clinics across 10 provinces of Western China. J Epidemiol Comm Health. 2010;64(6):549-553. <u>https://doi.org/10.1136/jech.2008.085415</u>.
- [71] Walus AN, Woloschuk DMM. Impact of pharmacists in a community-based home care service: A pilot program. Can J Hosp Pharm. 2017;70(6):435-442. <u>https://doi.org/10.4212/cjhp.v70i6.1718</u>.
- [72] Halli-Tierney AD, Scarbrough C, Carroll D. Polypharmacy: Evaluating risks and deprescribing. Am Fam Physician. 2019;100(1):32-38.
- [73] TURKSTAT. 2019 [01.09.2022]. Available from: <u>https://data.tuik.gov.tr/Bulten/Index?p=Causes-of-Death-Statistics-2018-30626</u>.
- [74] Garfinkel D. Poly-de-prescribing to treat polypharmacy: efficacy and safety. Ther Adv Drug Saf. 2017;9(1):25-43. https://doi.org/10.1177/2042098617736192.
- [75] Maher RL, Hanlon J, Hajjar ER. Clinical consequences of polypharmacy in elderly. Expert Opin Drug Saf. 2014;13(1):57-65. https://doi.org/10.1517/14740338.2013.827660.
- [76] Rochon PA, Gurwitz JH. Optimising drug treatment for elderly people: the prescribing cascade. BMJ. 1997;315(7115):1096-1099. https://doi.org/10.1136/bmj.315.7115.1096.
- [77] Page MJ, McKenzie JE, Bossuyt PM, Boutron I, Hoffmann TC, Mulrow CD, Shamseer L, Tetzlaff JM, Ekl EA, Brennan SE, Chou R, Glanville J, Grimshaw JM, Hrobjartsson A, Lalu MM, Li T, Loder EW, Mayo-Wilson E, McDonald S, McGuinness LA, Stewart LA, Thomas J, Tricco AC, Welch VA, Whiting P, Moher D. The PRISMA 2020 statement: an updated guideline for reporting systematic reviews. Syst Rev. 2021;10(1):89. https://doi.org/10.1186/s13643-021-01626-4.

- [78] Goncuoglu C, Ozdemir N, Kara E, Bayraktar-Ekincioglu A. Polypharmacy in Turkey: Its definition and prevalence over the years. PROSPERO 2021 CRD420212415282021. Available from: https://www.crd.york.ac.uk/prospero/display_record.php?ID=CRD42021241528.
- [79] Munn Z MS, Lisy K, Riitano D, Tufanaru C. Methodological guidance for systematic reviews of observational epidemiological studies reporting prevalence and incidence data. Int J Evid Based Healthc. 2015;13(3):147-153. https://doi.org/10.1097/XEB.0000000000054.

Appendix

_											
	Article	Was the sample frame appropria te to address the target populatio n?	Were study participa nts sampled in an appropria te way?	Was the sample size adequat e?	Were the study subject s and the setting describ ed in detail?	Was the data analysis conduct ed with sufficie nt coverag e of the identifie d sample?	Were valid methods used for the identificati on of the condition?	Was the condition measured in a standard, reliable way for all participan ts?	Was there appropri ate statistical analysis?	Was the response rate adequate, and if not, was the low response rate managed appropriate ly?	Overall apprais al
1	Abunahlah N et al., 2018	Y	U	U	Y	Y	Y	Y	Y	U	Ι
2	Alkan A et al., 2016	Y	Y	U	Y	Y	Y	U	Y	Y	Ι
3	Bahat G et al., 2013	Y	Y	U	Y	Ν	Y	U	Y	Y	Ι
4	Bahat G et al., 2014	Y	Y	Y	Y	Y	Y	U	Y	Y	Ι
5	Ates Bulut E et al., 2018	Y	Y	U	Y	Y	U	U	Y	Y	Ι
6	Cakmur H., 2015	Y	Y	Y	Y	Y	Y	Y	Y	Y	Ι
7	Dutoglu E et al., 2019	Y	Y	U	Y	Y	Ν	U	Y	Y	Ι
8	Kayhan Tetik B et al., 2017	Y	Y	U	Y	Y	Y	U	Y	U	Ι
9	Yilmazel G et al., 2018	Y	Y	U	Y	Y	Y	U	Y	U	Ι
10	Kizmaz M et al., 2019	Y	Y	Y	Y	Y	Y	U	Y	Y	Ι
11	Discigil G et al., 2006	Y	Y	U	Y	Y	Ν	U	Y	Y	Ι
12	Onal O et al., 2018	Y	Y	Y	Y	Y	Y	Y	Y	Y	Ι
13	Aydos TR et al., 2020	Y	Y	Y	Y	Y	Y	Y	Y	Y	Ι
14	Bahsi R et al., 2019	Y	Y	U	Y	Y	Y	U	Y	U	Ι
15	Yuruyen M et al., 2016	Y	Y	U	Y	Y	U	U	Y	U	Ι
16	Taskin Sayir C et al., 2014	Y	Y	U	Y	Y	Y	U	Y	U	Ι
17	Savran M et al., 2018	Y	Y	U	Y	Y	Y	U	Y	U	Ι
18	Arslan M et al., 2020	Y	Y	Y	Y	Y	Y	Y	Y	Y	Ι
19	Ozturk Z et al., 2017	Y	Y	U	Y	Y	U	U	Y	Y	Ι
20	Ozturk GZ et al., 2017	Y	Y	Y	Y	Y	Y	U	Y	Y	Ι
21	Demir I et al., 2020	Y	U	U	Y	Y	Ν	U	Y	U	Ι
22	Kara O et al., 2016	Y	Y	U	Y	Y	U	U	Y	N	Ι
23	Ertuna E et al., 2019	Y	Y	U	Y	Y	Y	Y	Y	Y	Ι
24	Eyigor S et al., 2020	Y	Y	Y	Y	Y	Y	U	Y	U	Ι
25	Gencer MZ e t al., 2017	Y	Y	Y	Y	Y	Y	U	Y	Y	Ι

				1		1				1	
26	Kara E et al., 2019	Y	Y	U	Y	Y	Y	Y	Y	U	Ι
27	Kucukdagli P et al., 2020	Y	Y	U	Y	Y	Y	U	Y	Y	Ι
28	Kurt M et al., 2019	Y	U	Y	Y	Y	Ν	U	Y	Y	Ι
29	Kutsal YG et al., 2009	Y	U	Y	Y	Y	Y	Y	Y	Y	Ι
30	Oguzoncul F et al, 2018	Y	Y	U	Y	Y	Y	Y	U	U	Ι
31	Okuyan B et al., 2016	Y	Y	U	Ν	Y	Y	U	Y	Y	Ι
32	Selcuk A et al., 2015	Y	Y	U	Y	Y	Y	Y	Y	U	Ι
33	Akdogan N e t al., 2019	Ν	Y	U	Y	Y	U	U	Y	U	Е
34	Duman Atilla O et al., 2012	Y	U	U	Y	Y	Ν	Y	Y	U	Ι
35	Ozturk Z et al., 2018	Y	Y	U	Y	Y	Ν	U	Y	Y	Ι
36	Kaya CA et al., 2009	Y	Y	N	Y	U	U	U	Y	U	Е
37	Karahan YA et al., 2014	N	U	U	Y	Y	Ν	U	Ν	U	Е
38	Paksoy C et al., 2019	Y	Y	U	Y	Y	Y	Y	Y	Y	Ι
39	Sayin Z et al., 2020	Y	U	U	Y	Y	Y	Y	Y	U	Ι
40	Senel G et al., 2017	Y	Y	U	Y	Y	Y	U	Y	U	Ι
41	Silay K et al., 2017	Y	Y	U	Y	Y	Y	U	Y	U	Ι
42	Tasci I et al., 2019	Y	Y	Y	Y	Y	Y	U	Y	U	Ι
43	Topaloglu U S et al., 2020	Y	Y	U	Y	Y	U	U	Y	Y	Ι
44	Umit EG et al., 2020	Y	Y	U	Y	Y	Y	U	Y	Y	Ι
45	Unutmaz GD et al., 2018	Y	Y	Y	Y	Y	Y	U	Y	Y	Ι
46	Ozsurekci C et al., 2019	Y	U	U	Y	U	Y	U	Y	U	Ι
47	Sancar M et al., 2011	Y	Y	U	Y	U	Y	Y	Y	Y	Ι
48	Asci H et al., 2016	Y	Y	Y	Y	Y	Y	Y	Y	Y	Ι
49	Gocer S et al., 2017	Y	Y	U	Y	Y	Y	U	Y	Y	Ι
50	Atmaca- Temrel T et al., 2019	Y	U	Y	Y	Y	Y	Y	Y	U	Ι
51	Kaplan C et al., 2019	Y	U	U	Y	Y	Y	U	N	U	Ι
52	Sonmez Y et al., 2014	Y	Y	U	Y	Y	Y	U	Y	Y	Ι
53	Varli M et al., 2017	Y	Y	U	Y	Y	Y	U	Y	U	Ι
54	Kocyigit SE et al., 2020	Y	Y	U	Y	Y	Y	U	Y	Y	Ι
55	Cakmur H et al., 2013	Y	Y	Y	Y	Y	Y	U	Y	Y	Ι
V.	Yes. N: No. U: U	Incloar I. Inc	ludo Er Evol	luda	r	1	1	1	ſ	1	

Y: Yes, N: No, U: Unclear, I: Include, E: Exclude